

Quick Release Mounts for Sim Rigs

QR4rigs®

Change your rig in seconds, spend more time in the game!

The QRPro System is designed for rapid mount/dismount of controllers on your rig!

Note: you will need a QRPro Base Plate to use this adapter.

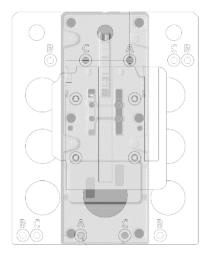
Fitting the QRPro Thrustmaster TCA Airbus Throttle Quick Release Plate Kit

This adapter is designed to fit to most TCA Airbus Throttle configurations.

For the **TCA Quadrant Airbus Edition** (without the Add-Ons) use the holes marked 'A' on the base of the Adapter plate.

- Flip over the TCA Quadrant and align the QR/Adapter plate assembly as shown.

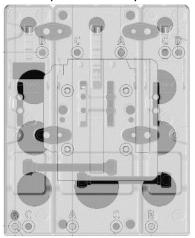




- Use 2x M6x22mm Countersunk Screws through the base of the Adapter Plate's holes marked 'A' and fix into the base of the TCA Quadrant. *Tighten to the pinch only!
- The Adapter Plate is wider than the TCA Quadrant in this configuration to allow you to expand your set up in the future.

For the **TCA Quadrant Airbus Edition** (with the Add-Ons), use the holes marked 'A' & 'B' on the base of the Adapter plate.

- Flip over the TCA Quadrant assembly and align the QR/Adapter plate assembly as shown.

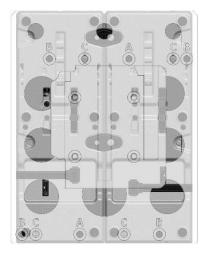




- Loosen slightly the screws holding the diamond shaped plates so that the assembly levels itself out.
- Use 6x M6x22mm Countersunk Screws through the base of the Adapter Plate's holes marked 'A' & 'B' and fix into the base of the TCA Quadrant. *Tighten to the pinch only!

For **Quad Throttle 2x TCA Quadrants** (without the Add-Ons), use the holes marked 'C' on the base of the Adapter plate.

- Flip over the TCA Quadrant assembly and align the QR/Adapter plate assembly as shown.





- Use 4x M6x22mm Countersunk Screws through the base of the Adapter Plate's holes marked 'C' and fix into the base of the TCA Quadrant. *Tighten to the pinch only!

*NOTE: DO NOT OVERTIGHTEN any of the screws or you may distort the Adapter Plate!

Happy Flying!